

Badge Connections for Events











Common Badge Connections for Service Unit Events

This is an on-going list of the potential badge connections for some of the most common service unit events and activities. This is not meant to limit the badges that an event may relate to; each event has its own activities and themes, and therefore has its own badge connections. This list is, however, a jumping off point to help those planning events and activities see some of the potential connections. The event planning committees should use this list as a conversation starter as they plan the specific activities the girls will do at their events and decide what badge steps make the most sense to include/connect with in their specific local events.

For more information about the specific badge requirements, please see the VTK, GSUSA Badge Explorer, or your Service Unit lending library. If you have questions or would like ideas about badge connections for your event, please email GSME Customer Care at customercare@gsmaine.org. They will connect you with the appropriate person.

- VTK: www.girlscoutsofmaine.org
- GSUSA Badge Explorer: https://www.girlscouts.org/badgeexplorer

If your committee has other suggestions for badge connections for common events or other event topics that are not listed, please contact customercare@gsmaine.org

Common Events:

•	Parades	Page 3
•	GS Grand Prix	Page 4
•	Dance	Page 4
•	Founder's Day	Page 5
•	Cookie Rally/Cookie College	Page 6
•	World Thinking Day	Page 8
•	Girl Scout Birthday	Page 9
•	<u>Tea Party</u>	Page 10
•	<u>Cupcake Wars</u>	Page 11
•	All Out for Camp	Page 11
•	Outdoor Skills Day	Page 12
•	<u>Veteran's Day Event</u>	Page 16

Common Processes and Events

Girl-Led

- Girls are involved in planning the event/planning activities
- Activities involve the girls in decisions that affect the final outcome
- Questions/activities are open ended and allow the girls to think critically about their experiences
- Girls take the lead in deciding/discussing their learning objectives (think cookie rally and identifying their challenges with selling cookies)
- Experiments allow for girls to make choices and see the results not a prescribed step by step set of directions









Learning By Doing

- Activities are not only hands-on but also minds-on
- Girls are involved in determining next steps based on outcomes
- Activities involve role playing
- Girls have a chance to practice the skills they learn
- · Games are used to teach skills

Cooperative Learning

- Girls teach one another or present to one another
- Girls work together to solve a challenge or complete an activity (teamwork)
- Girls see the connections to a larger community (event helps girls see how they can make a difference in their community)
- Girls have a chance to reflect on the activity as a group
- Girls work on activities that are developmentally appropriate in small groups
- · Girls learn from professionals in the field

General Badge Connections

Here are some general badge connections that could apply to almost any event or program:

- If the girls help clean up at the event
 - Daisy Responsible for What I Say and Do Petal, Step 2: Be responsible for what you do
 - Brownie Girl Scout Way, Step 4: Leave a place better than you found it
- If the event is a Bring-a-Friend
 - Daisy Be a Sister to Every Girl Scout Petal, Step 3: Support your Girl Scout sisters
- If girls help plan a community service project:
 - Daisy Friendly and Helpful Petal, Step 3: Be friendly and helpful in your community.
 - Daisy Make the World a Better Place Petal, Step 1: Start with your community
- Camporees (in addition to the Outdoor Skills links listed on page 11)
 - Daisy, Brownie, Junior Space Science Badges
 - Naturalist Badges for all levels (Bugs, Flowers, Trees, Sky, Water)
 - Cadette Night Owl Badge
 - Daisy Considerate and Caring Petal, Step 3: Be considerate and caring in your community (Leave no trace on your outdoor adventure option)
- If the girls make and share SWAPS at an event
 - Daisy Patch Program Girl Scout Knowledge Patch, Step 3: Take Action
 - Brownie Girl Scout Way Badge, Step 5: Enjoy Girl Scout traditions

Parades



Daisy

Courageous and Strong Petal

• Step 2: Honor courageous and strong people

Brownie Celebrating Community

• Step 3: Follow a parade











GS Grand Prix (car race)



Daisy

Model Car Design

- Step 1: Design and build model cars
- Step 2: Use model cars to test the friction of different surfaces
- Step 3: Race your cars

Brownie

Race Car Design



- Step 1: Learn how design can affect speed
- Step 2: Design and build your race car
- Step 4: Conduct a fair test and record results
- Step 5: Share what you learned



Junior

Product Designer

- Step 1: Observe what makes a great product
- Step 3: Figure out what's working and what's not
- Step 4: Innovate to find solutions
- Step 5: Mess up so you can try again



Balloon Car Design

- Step 1: Learn about potential and kinetic energy
- Step 2: Design and build a Balloon car
- Step 3: Test your balloon powered car
- Step 4: Analyze and share your results
- Step 5: Brainstorm ways to improve your design



Cadette

Good Sportsmanship

- Step 2: Become a good competitor
- Step 4: Psych yourself up

Woodworker

- Step 4: Saw some wood
- Step 5: Build something yourself



Dance



Daisy

Be a Sister to Every Girl Scout Petal

• Step 1: Celebrate your differences (Let's dance option)





- Step 1: Warm up
- Step 2: Try a new dance
- · Step 3: Take to the floor like a dancer
- Step 4: Make up your own dance
- Step 5: Show your moves











Making Friends

- Step 1: Make friendly introductions
- Step 5: Practice friendship

Girl Scout Way

• Step 1: Sing everywhere



Junior

Girl Scout Way

• Step 1: Match songs to an occasion



• Step 1: Lead a group in song





Founder's Day



Daisy

Courageous and Strong Petal

• Step 1: Find examples of courage and strength (learn about courageous and strong women around the world option)



Daisy Patch Program: Girl Scout Knowledge

- Step 1: Discover
- Step 2: Connect
- Step 3: Take action

Brownie

Girl Scout Way

• Step 2: Celebrate Juliette Gordon Low's birthday



Junior

Girl Scout Way

- Step 3: Share sisterhood
- Step 4: Leave a place better than you found it
- Step 5: Enjoy Girl Scout traditions



Cadette

Girl Scout Way

- · Step 3: Share sisterhood through the Girl Scout law
- Step 5: Enjoy Girl Scout traditions



Ambassador

- Step 1: Use song to bring people together or to spread a message
- Step 5: Enjoy Girl Scout traditions











Cookie Rally/Cookie College



Daisy

Cookie Goal Setter

- Step 1: Decide how to use your money
- Step 2: Set a package goal
- Step 3: Share your goals with your customers



My First Cookie Business

- Step 1: Find out about Girl Scout cookies
- Step 2: Decide how to use your cookie money and set a goal
- Step 3: Practice your sales pitch



Money Explorer

- Step 2: Know more about paper money
- Step 3: Try using paper and coin money



Brownie

My Cookie Customers

- Step 1: Learn about Girl Scout cookies
- Step 2: Decide how to use your cookie money
- Step 3: Find customers
- Step 4: Handle money and make change
- Step 5: Connect with customers



Cookie Decision Maker

- Step 1: Get to know your Girl Scout cookie business
- Step 3: Build your team
- Step 4: Practice handling money and tracking sales
- Step 5: Show your cookie spirit



My Cookie TeamStep 1: Find out

- Step 1: Find out about Girl Scout cookies
- Step 2: Decide how to use your cookie money
- Step 4: Build your team
- Step 5: Create a pitch to customers



Cookie Collaborator

- Step 1: Get to know the Girl Scout cookie business
- Step 2: Decide on your goals
- Step 4: Reach more customers
- Step 5: Learn from your customers

With the built-in skill progression in the Cookie Business badges, please be sure to remind troops to select one badge to complete each year per level. At your event let them know which badge steps they completed for their selected badge.



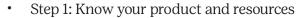






Cadette

Cookie Market Researcher



- Step 2: Set goals and a budget
- Step 3: Explore the Girl Scout cookie brand
- Step 4: Develop your marketing plan
- Step 5: Create your marketing campaign



My Cookie Venture

- Step 1: Get prepared for your cookie business
- Step 2. Set goals and a budget
- Step 3: Create a mission statement
- Step 4: Plan to reach your customers



Cookie Innovator

- Step 1: Master your cookie business
- Step 2: Choose a big idea, set goals, and build a budget
- Step 3: Decide how to meet your big goals
- Step 5: Sell your big dream to others

Senior

My Cookie Network

- Step 1: Review your cookie business
- Step 2: Set a goal for all parts of your business
- Step 3: Share what you stand for
- Step 4: Build your customer base
- Step 5: Tailor your marketing message



Cookie Boss

- Step 1: Take the lead in your cookie business
- Step 2: Set SMART Goals
- Step 3: Team up to make business decisions
- Step 4: Make your cookie boss pitch
- Step 5: Expand your customer base

Ambassador



Cookie Influencer

- Step 1: Become an authority in your cookie business
- Step 2: Set cookie business goals and develop a new skill
- Step 3: Create and share your value proposition
- Step 4: Create a marketing campaign
- Step 5: Leave a legacy



My Cookie Business Resume

- Step 1: Get to know your business; set your goals and budget
- Step 3: Boost marketing skills
- Step 4: Use marketing to expand your netwok









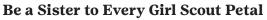
World Thinking Day



All Levels

WAGGGS World Thinking Day Badge (updated every year) Girl Scout World Thinking Day Award (updated each year)

Daisy



Step 2: Learn about Girl Scouts from around the world



Daisy Patch Program: Girl Scout Knowledge

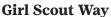
- Step 1: Discover
- Step 2: Connect
- Step 3: Take Action

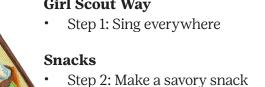


Brownie

My Family Story

Step 2: Know where your family is from



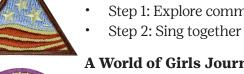




Celebrating Community

Step 3: Try a sweet snack

- Step 1: Explore community symbols





Step 1: Match songs to an occasion



- Step 1: Lead a group in song
- Step 5: Enjoy Girl Scout traditions



Senior

Girl Scout Way

- Step 1: Explore Girl Scout music
- Step 2: Help younger Girl Scouts celebrate a special day



Ambassador

- Step 2: Celebrate World Thinking Day
- Step 3: Share sisterhood around the world













Girl Scout Birthday



Daisy

Courageous and Strong Petal

Step 1: Find examples of courage and strength

Daisy Patch Program: Girl Scout Knowledge

- Step 1: Discover
- Step 2: Connect
- Step 3: Take Action





Brownie Girl Scout Way

- Step 1: Sing everywhere
- Step 3: Share sisterhood



Snacks

Step 3: Try a sweet snack

Celebrating Community

Step 2: Sing together



Junior

Girl Scout Way



- Step 1: Match songs to an occasion
- Step 2: Celebrate the Girl Scout birthday
- Step 3: Share sisterhood
- Step 4: Leave a place better than you found it
- Step 5: Enjoy Girl Scout traditions



Playing the Past

Step 4: Have some old-fashioned fun

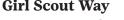
Simple Meals

Step 4: Create a delicious desert



Cadette

Girl Scout Way



- Step 1: Lead a group in song
- Step 2: Celebrate Girl Scout week
- Step 3: Share sisterhood through the Girl Scout law



Step 3: Whip up a dish from another time period



Senior

- Step 1: Explore Girl Scout music
- Step 2: Help younger Girl Scouts celebrate a special day
- Step 3: Spread sisterhood through the Girl Scout law













Ambassador

Public Policy

• Step 1: Find out how activists advocate for change

Girl Scout Way

- Step 1: Use song to bring people together or to Spread a Message
- Step 5: Enjoy Girl Scout traditions



Tea Party



Daisy

Be a Sister to Every Girl Scout Petal

- Step 1: Celebrate your differences
- Step 3: Expand your friendship circle

Daisy Patch Program: Girl Scout Knowledge Patcl

Step 2: Connect





Brownie

Making Friends

- Step 1: Make friendly introductions
- Step 5: Practice friendship

Girl Scout Way Step 1: Sing everywhere



Snacks

- Step 1: Jump into the world of snacks
- Step 2: Make a savory snack
- Step 3: Try a sweet snack
- Step 4: Snack for energy
- Step 5: Slurp a snack

Wonders of Water Journey





Junior

Social Butterfly

- Step 1: Hold a conversation
- Step 2: Use table manners
- Step 4: Say thank you
- Step 5: Practice being at ease











Cupcake Wars

Brownie

Snacks

• Step 3: Try a sweet snack



Junior Simple Meals

• Step 4: Create a delicious desert

Cadette

Eating For You

• Step 3: Explore how your diet affects your stress



All Out for Camp

All Levels

GSME Outdoor Skills Patch



Daisy

Buddy Camper

- Step 1: Help plan a camping trip
- Step 2: Help prepare for your trip
- Step 3: Go camping

Brownie

Snacks

• Step 4: Snacks for energy



Eco Friend

- Step 1: Think of ways to help the outdoors
- Step 3: Build a safe campfire



- Step 3: Pick the right gear
- Step 4: Pack a snack for energy



Cabin Camper

- Step 1: Help plan your camping trip
- Step 2: Learn about camping gear
- Step 4: Learn a new camping skill

Outdoor Art Creator

- Step 1: Find art ideas outdoors
- Step 2: Make something
- Step 3: Dance or make music

















Junior

Camper

- Step 1: Start planning your adventure
- Step 2: Gain a new camping skill
- Step 3: Try a new activity



Eco Camper

- Step 1: Learn the Leave No Trace seven principles
- Step 2: Plan meals with the environment in mind
- Step 4: Have fun with Leave No Trace



- Step 1: Explore outdoor art
- Step 2: Make something



Step 3: Find music in nature

Cadette

Outdoor Art Apprentice

- Step 1: Explore art outdoors
- Step 2: Make something!
- Step 3: Get to know-and create-sounds of nature



Archery

- Step 1: Get to know archery equipment
- Step 2: Learn about archery safety
- Step 3: Practice archery before you go on a range

Outdoor Skills Day

All Levels **GSME Outdoor Skills Patch**





Daisy

Considerate and Caring Petal

Step 3: Be considerate and caring in your community (Leave No Trace option)



Eco Learner

- Step 1: Be prepared to protect nature before you go outdoors
- Step 2: Keep living things safe when you walk in nature

Buddy Camper

- Step 1: Help plan a camping trip
- Step 2: Help pack for your trip
- Step 3: Go camping



Brownie

Eco Friend

- Step 1: Think of ways to help the outdoors
- Step 3: Build a safe campfire
- Step 5: Practice being kind













Snacks

Step 4: Snacks for energy

Hiker

- Step 2: Try out a hiking skill
- Step 3: Pick the right gear
- Step 4: Pack a snack for energy



•

Cabin Camper

- Step 1: Help Plan your camping trip
- Step 2: Learn about camping gear
- Step 3: Prepare a camp meal
- Step 4: Learn a new camping skill



- Step 1: Play outdoors in a new way
- Step 2: Explore nature
- Step 3: Buddy up and play outdoor games
- Step 4: Learn a camp skill
- Step 5: Care for the outdoors

Bugs

- Step 3: See bugs in action
- Step 4: Explore bug homes
- Step 5: Take a bug field trip



First Aid

- Step 3: Make a first aid kit
- Step 4: Learn how to treat minor injuries
- Step 5: Learn how to prevent and treat outdoor injuries

Girl Scout Way

• Step 1: Sing everywhere



Senses

- Step 1: Look around
- Step 2: Listen to the world

Outdoor Art Creator

- Step 1: Find art ideas outdoors
- Step 2: Make something
- Step 3: Dance or make music
- Step 4: Be a nature photographer





Junior

Geocacher

- Step 2: Learn to use a GPS receiver
- Step 4: Go on a geocaching adventure



- Step 1: Match songs to an occasion
- Step 4: Leave a place better than you found it













First Aid

- Step 1: Learn the first steps to take in an emergency
- Step 3: Make a portable first aid kit
- Step 4: Find out how to handle urgent first aid issues

Flowers

• Step 1: Uncover the science of one flower



Camper

- Step 1: Start planning your adventure
- Step 2: Gain a new camping skill
- Step 3: Find your inner camp chef
- Step 4: Try a new activity

Animal Habitats

- Step 1: Find out about wild animals
- Step 2: Investigate an animal habitat





Eco Camper

- Step 1: Learn the Leave No Trace seven principles
- Step 2: Plan meals with the environment in mind
- Step 3: Prepare a minimal impact campsite
- Step 4: Have fun with Leave No Trace

Outdoor Art Explorer

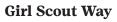
- Step 1: Explore outdoor art
- Step 2: Make something
- Step 3: Find music in nature



Cadette

First Aid

- Step 2: Learn how to use everything in a first aid kit
- Step 3: Learn how to prevent serious outdoor injuries
- Step 4: Know the signs of shock and know how to treat them
- Step 5: Learn to prevent and treat injuries due to weather



• Step 4: Leave a camp better than you found it



Eco Trekker

- Step 2: Plan an eco trek with purpose
- Step 3: Practice an eco skill on your trek
- Step 4: Make a difference on your eco trek



- Step 2: Dig into the amazing science of trees
- Step 3: Make a creative project starring trees



Primitive Camper

- Step 2: Prepare your gear
- Step 3: Make a camp meal
- Step 4: Learn a primitive camping skill















Trailblazing

- Step 3: Create your menu
- Step 4: Gain some trailblazing know-how
 - Step 5: Head out on the trail

Archery

- Step 1: Get to know archery equipment
- Step 2: Learn about archery safety
- Step 3: Practice archery before you go on a range
- Step 4: Shoot on an archery range



Outdoor Art Apprentice

- Explore art outdoors
- Make something
- Get to know-and create-sounds of nature

Senior

Paddling

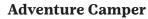
- Step 2: Learn paddling safety
- Step 3: Practice paddling techniques
- Step 4: Go on a short paddling adventure



F:

First Aid

· Step 3: Learn how to use everyday objects to make splints



- Step 2: Gather your camping gear
- Step 3: Plan and prepare your trip meals
- Step 4: Use a camping skill on your trip
- Step 5: Go adventure camping





- Step 1: Enhance your adventure
- Step 3: Know your gear
- Step 4: Plan your service to the great outdoors



- Step 1: Explore art outdoors
- Step 2: Make something
- Step 3: Create or share music inspired by nature



Ambassador

Ultimate Recreation

Step 2: Take the ultimate camping trip



- Step 2: Gather your gear
- Step 3: Plan and prepare your meals
- Step 4: Learn a survival camp skill



First Aid

Step 1: Learn how to deal with medical emergencies in the wilderness















Water

Step 1: Have fun reflecting on your relationship with water

Outdoor Art Master

- Step 1: Explore outdoor art
- Step 2: Make something
- Step 3: Find music in nature



Veteran's Day Event



Daisy

Friendly and Helpful Petal

Step 3: Be friendly and helpful in your community



Considerate and Caring

Step 3: Be considerate and caring in your community



Brownie

Celebrating Community

Step 3: Follow a parade





Junior Simple Meals

Step 3: Fix a healthy lunch or dinner



Step 3: Whip up a dish from another time period

